# Three-Rail Trains Look—and Run—Better on ScaleTrax<sup>™</sup>

ook Better — and Run Bettr on ScaleTrax™



**It's not about the track.** Railroading is about huge machinery that makes the ground shake when it goes by. In model railroading, the track is just a stage setting that should make your trains look more real and more massive -- and no three-rail track does that better than ScaleTrax, the lowest-profile, best-running 3-rail O gauge track system.

### **Compare** our track with 3-rail track systems from Atlas O and Ross Custom Switches, and check out the advantages of ScaleTrax

### **Track Features**

- Solid, rust-proof nickel silver rails
- Durable ABS ties for years of use
- Easy, snap-together assembly
- Built-in electrical connections eliminate need for rail joiners or track pins
- Built-in Lockon receptacle in every track section
- Non-derailing switches
- Snap-in, reversible switch motors work on either side of track
- Compatible with virtually all three-rail locomotives and cars

### **Lower Cost**

ScaleTrax track and switches are more affordable than comparable Atlas and Ross products.

**Learn more about it:** Download our new 16-page ScaleTrax brochure. Click the ScaleTrax logo at the bottom of our home page, www.mthtrains.com

# Prototypically scaled, lower profile rail and ties make your locomotives and rolling stock look more massive on ScaleTrax.

**More Realism** 



Lowest Profile 3-Rail O Gauge Track

# **Smaller Third Rail**

The thinnest, lowest-profile center rail of any major track brand gives ScaleTrax a more realistic look.

# **Better Electrical Contact**


Concealed, large, spring-loaded contacts deliver more secure electrical connections between track sections.



### **Smoother Switches**

Thanks to our ramped and beveled frog and lower profile rail, ScaleTrax offers the smoothest-rolling switches in O gauge.

Ramped and Beveled Frog



# Easier-To-Use Flex Track

Low-profile rail and ties make ScaleTrax flex easier to bend than other brands.

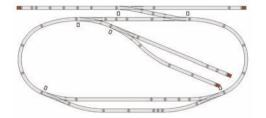


# Dave Hikel ScaleTrax<sup>™</sup> Layout Packages <u>HIKEL</u> GAUGE 7




The O gauge layout that grows! Build Roosevelt Junction in four phases.

#### ScaleTrax<sup>™</sup> Layout Package 1 - Roosevelt Junction, Phase 1 (4' x 8') 45-1101 \$559.95



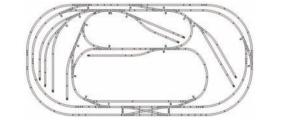
ScaleTrax<sup>™</sup> Layout Package 2 - Roosevelt Junction, Phase 2 45-1102 \$749.95



ScaleTrax<sup>™</sup> Layout Package 3 - Roosevelt Junction, Phase 3 45-1103 \$399.95



ScaleTrax<sup>™</sup> Layout Package 4 -Roosevelt Junction, Phase 4 (8' x 16') 45-1104 \$749.95



# **Dave Hikel Layout Packages**

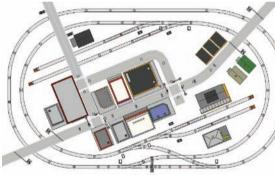
Don't have the time or inclination to design your own layout? Check out ScaleTrax layout packages, featuring track plans designed by Dave Hikel, renowned West Coast custom layout builder. Each package includes all the track and switches needed to build a complete layout. For details and track plans, click the ScaleTrax logo at the bottom of the M.T.H. home page, www.mthtrains.com. Order the ScaleTrax components from any M.T.H. Authorized Retailer and M.T.H. will drop ship your order directly from Maryland. If you prefer to design your own plan, use RR Track layout design software and take your design to any M.T.H. Authorized Retailer and we will drop ship the order for them.



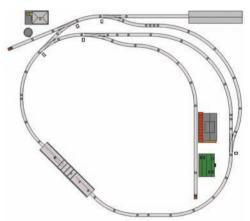
RR Track Lavout Design Software 45-1100 \$49.95

#### ScaleTrax<sup>™</sup> Layout Package 7 - 6 x 10 Main Street 45-1107 \$719.95

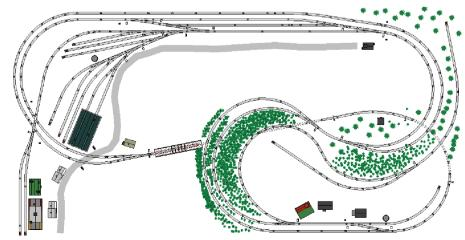
ScaleTrax™ Layout Package 5 - 8 x 9 Spare Room



45-1105 \$519.95



ScaleTrax<sup>™</sup> Layout Package 6 - 12 x 24 Tall Timber 45-1106 \$2,599.95



# Scale Trax<sup>™</sup>

**STRAIGHT, FLEX & OPERATING TRACK SECTIONS** 



It takes EIGHT O-31 CURVES to make a circle. It takes TWELVE O-54 CURVES to make a circle. It takes SIXTEEN O-72 CURVES to make a circle. It takes SIXTEEN O-80 CURVES to make a circle.







45-1033 \$3.99

45-1012 \$3.50 ScaleTrax<sup>™</sup> - 4.25″ Track Section 2-Pack 45-1012-2 \$7.99


ScaleTrax<sup>™</sup> - Lockon (Track Not Included)

Each FlexTrack Section Requires 1 Lockon



1.0			1	I.		I.	I.	I.	U.	8		8	U.	8	
	I		I	I		T	I	Ι	I	•	I	I	I	1	D
Ħ	Т	Т	Τ	Τ	·	Τ	Τ	Τ	Ι	Τ	Τ	Τ	•	Τ	
1				1								-			

ScaleTrax™ - 10" Straight Track Section 45-1001 \$3.99



ScaleTrax<sup>™</sup> - 30" Track Section 45-1019 \$10.99








ScaleTrax<sup>™</sup> - 15" Operating Track Section 45-1035 \$19.95


Lowest Profile, Most Realistic 3-Rail Track in O Gauge!



### **CURVED** TRACK SECTIONS




ScaleTrax<sup>™</sup> - O-31 Curved Track Section 45-1002 \$3.99



**ScaleTrax™ - 0-54 Curved Track Section** 45-1007 \$3.99



**ScaleTrax™ - O-72 Curved Track Section** 45-1010 \$4.99



**ScaleTrax™ - 0-80 Curved Track Section** 45-1034 \$5.99

### **CROSSOVERS**



**ScaleTrax™ - 22.5 Degree Crossing** 45-1015 \$19.95

### **SWITCHES**



ScaleTrax<sup>™</sup> - No. 6 Right Hand Switch 45-1053 \$69.95 ScaleTrax<sup>™</sup> - No. 6 Left Hand Switch 45-1052 \$69.95




 ScaleTrax™ - O-72 Right Hand Switch

 45-1020 \$49.95

 ScaleTrax™ - O-72 Left Hand Switch

 45-1021 \$49.95



 ScaleTrax™ - O-54 Right Hand Switch


 45-1009 \$49.95

 ScaleTrax™ - O-54 Left Hand Switch

 45-1008 \$49.95


ScaleTrax<sup>™</sup> - 45 Degree Crossing

45-1006 \$19.95




ScaleTrax<sup>™</sup> - ITAD 45-1028 \$34.95 (used to activate signals and trackside accessories)

**ScaleTrax™ - 90 Degree Crossing** 45-1005 \$19.95



ScaleTrax<sup>™</sup> - O-31 Right Hand Switch 45-1004 \$49.95 ScaleTrax<sup>™</sup> - O-31 Left Hand Switch 45-1003 \$49.95



ScaleTrax<sup>™</sup> - No. 4 Right Hand Switch 45-1051 \$59.95 ScaleTrax<sup>™</sup> - No. 4 Left Hand Switch 45-1050 \$59.95

### **ACCESSORIES**



