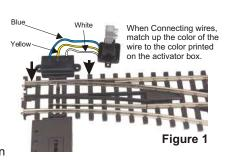
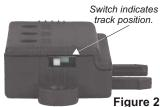



## Modern Dwarf Signal Instructions Item Number 30-11038

The modern dwarf signal can be attached to scale O Gauge track systems from MTH. Simply slide the Dwarf Signal Activator Box into the switch arm opposite the switch motor box as seen in Figure 1.

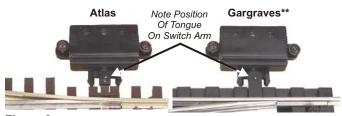


Match your switch points to the switch located on the side of the signal activator box. "C" represents curve, "S" represents straight. Switch is shown in Figure 2





The pin in the Activator tongue is two-sided, with a thicker diameter pin on the bottom of the tongue for Atlas switches and a thinner pin on top for Gargraves switches as shown in Figures 3.



## Figure 3

\*\* When using Gargaves track, we recommend mounting the sensor block a minimum of ½ inch from the track

Atlas O is a registered trademark of Atlas O. GarGraves is a registered trademark of GarGraves Trackage Corporation.



www.railking.com